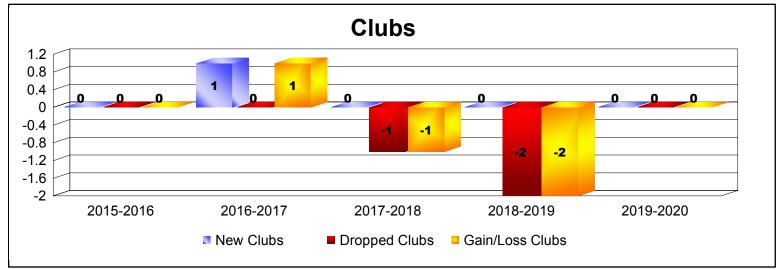
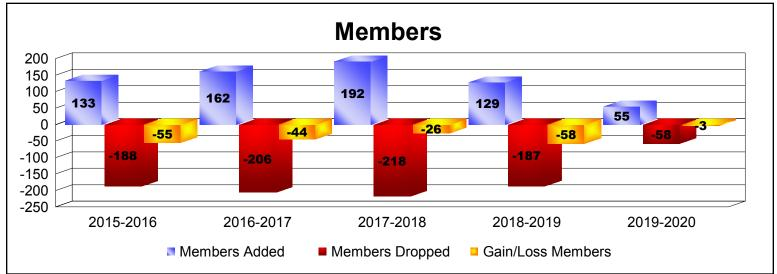
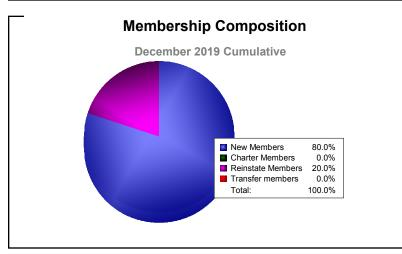
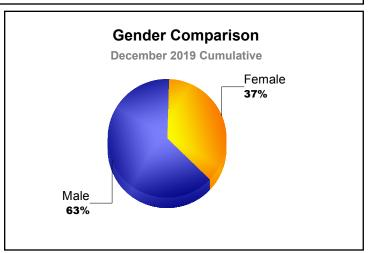
District 3 SW As of December 2019 Cumulative

Year	New Clubs	Dropped Clubs	Gain/ Loss Clubs	New Members	Charter Members	Reinstate Members	Transfer Members	Total Member Added	Total Members Dropped	Gain/ Loss Members
2015-2016	0	0	0	123	0	5	5	133	-188	-55
2016-2017	1	0	1	124	22	5	11	162	-206	-44
2017-2018	0	-1	-1	163	8	9	12	192	-218	-26
2018-2019	0	-2	-2	121	0	3	5	129	-187	-58
2019-2020	0	0	0	44	0	11	0	55	-58	-3
Average	0	-1	0	115	6	7	7	134	-171	-37









MBR0065 Page 1 of 1 1/6/2020 4:34:48AM